

Mark DiOrio, CFA® Chief Investment Officer

The Market Navigates Economic and Policy Uncertainty in February

March 2025



Monthly Market Summary

- The S&P 500 Index returned -1.3%, outperforming the Russell 2000 Index's -5.2% return. Six of the eleven S&P 500 sectors traded higher, led by defensive sectors.
- Bonds traded higher, with the U.S. Bond Aggregate delivering a +2.2% total return. Corporate investment-grade bonds produced a +2.4% total return as Treasury yields declined, outperforming corporate high-yield's +1.0% total return.
- International stocks traded higher and outperformed the S&P 500. Developed Markets gained +3.0%, led by Europe, while Emerging Markets returned +1.1%.

Stocks and Bonds Move in Opposite Directions Amid Market Rotation

Stocks traded lower in a late-month sell-off as sentiment weakened. The S&P 500's decline erased most of its post-election gains, which had been driven by expectations for stronger growth and deregulation under the new administration. Smaller companies underperformed, with the Russell 2000 ending the month more than -10% below its late November peak. Beneath the surface, the January market rotation continued as last year's outperformers lagged. The Magnificent 7, a group of mega-cap tech stocks that drove most of 2024's gains, fell by -8% and dragged down the Nasdag 100, the Large Cap Growth factor, and the S&P 500. In contrast, defensive sectors and international stocks traded higher, while gold set a new all-time high. In the bond market, Treasury yields declined, with the 10-year yield falling to its lowest level since early December. The decline in interest rates caused bonds to rise, partially offsetting the stock market sell-off.

Economic Growth Holds Steady, but Market Reacts to High Expectations

The sell-off wasn't triggered by a single event or data point but by a combination of interconnected factors. Economic reports underperformed expectations and revealed a cooling U.S. economy, as the services sector contracted, and consumer confidence deteriorated. The combination signaled slowing consumer demand, a key pillar of economic growth during recent years. In Washington, policy uncertainty remained high, with renewed tariff threats against key trading partners and DOGE spending cuts. The market's primary concern: imposing tariffs and reducing government spending could slow economic growth. In the stock market, Nvidia's highly anticipated earnings report failed to reignite enthusiasm for AI companies, leading to a broader sell-off in technology stocks.

Market Sentiment Shifts from Growth to Caution in February

Following the election, the market initially focused on the incoming administration's pro-growth policies. Expectations for tax cuts, deregulation, and increased energy production fueled hopes for stronger U.S. economic growth. At the start of the year, investors were optimistic about a "Goldilocks" scenario—moderate growth, cooling inflation, and lower interest rates. The optimism propelled stocks to new record highs this year, but with economic and policy uncertainty building, investor sentiment has become more cautious. The focus has now shifted from solid earnings growth and a robust labor market to concerns about slowing economic growth and uncertain government policy.

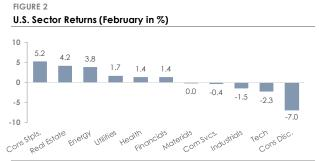
This Month in Numbers

```
FIGURE 1
```

U.S. Style Returns (February in %)

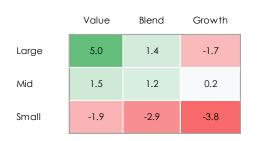


Data Reflects Most Recently Available As of 2/28/2025



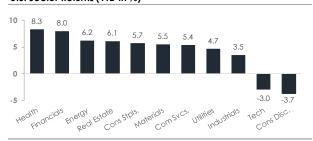
Data Reflects Most Recently Available As of 2/28/2025

FIGURE 3 U.S. Style Returns (YTD in %)



Data Reflects Most Recently Available As of 2/28/2025

FIGURE 4 U.S. Sector Returns (YTD in %)



Data Reflects Most Recently Available As of 2/28/2025

This Month in Numbers (continued)

FIGURE 5 Market Data Center

Stocks	1 month	3 months	6 months	YTD	1 year	3 years	Dividend	Dividend Yield		P/B
S&P 500	-1.3%	-1.1%	6.1%	1.4%	18.3%	40.7%	1.19%	1.19%		4.9x
Dow Jones	-1.4%	-2.1%	6.2%	3.2%	14.2%	35.1%	1.56%	1.56%		5.4x
Russell 2000	-5.2%	-11.0%	-1.8%	-2.9%	6.6%	9.4%	1.18%	1.18%		1.9x
Russell 1000 Growth	-3.6%	-0.8%	8.2%	-1.7%	19.7%	49.7%	0.47%	0.47%		12.3x
Russell 1000 Value	0.4%	-2.2%	4.3%	5.0%	15.5%	26.2%	1.79%	1.79%		2.8x
MSCI EAFE	3.0%	4.6%	-0.4%	7.9%	8.8%	20.2%	3.00%	3.00%		1.9x
MSCI EM	1.1%	1.6%	1.3%	3.3%	10.6%	-1.1%	2.35%	2.35%		1.8x
NASDAQ 100	-2.7%	-0.1%	7.0%	-0.6%	16.4%	48.7%	0.56%	0.56%		7.8x
Fixed Income	Yield	1 month	3 months	YTD	1 year	3 years	Commodifies	Level	1 month	YTD
U.S. Aggregate	4.58%	2.2%	1.0%	2.8%	5.7%	-1.7%	Oil (WTI)	69.76	-3.8%	-2.7%
U.S. Corporates	5.13%	2.4%	0.2%	3.0%	6.2%	-1.9%	Gasoline	2.06	-0.8%	2.5%
Municipal Bonds	3.93%	1.3%	0.0%	1.3%	2.7%	3.0%	Natural Gas	3.83	26.0%	23.8%
High Yield Bonds	7.39%	1.0%	1.5%	2.3%	9.7%	11.5%	Propane	0.89	2.3%	14.0%
							Ethanol	1.53	-5.9%	3.7%
Key Rates	2/28/2025	1/31/2025	11/30/2024	8/31/2024	2/29/2024	2/28/2022	Gold	2,849	0.5%	7.9%
2 yr Treasury	3.98%	4.20%	4.15%	3.92%	4.63%	1.43%	Silver	31.50	-2.4%	7.7%
10 yr Treasury	4.19%	4.55%	4.17%	3.92%	4.24%	1.84%	Copper	4.51	5.9%	13.3%
30 yr Treasury	4.47%	4.80%	4.36%	4.21%	4.36%	2.19%	Steel	912	16.3%	28.6%
30 yr Mortgage	7.00%	7.26%	7.12%	6.80%	7.30%	4.30%	Corn	4.70	-2.6%	2.4%
Prime Rate	7.50%	7.50%	7.75%	8.50%	8.50%	3.25%	Soybeans	10.09	-2.2%	0.1%

Data Reflects Most Recently Available As of 2/28/2025

Disclosures

Investments and/or investment strategies involve risk including the possible loss of principal. There is no assurance that any investment strategy will achieve its objectives. Past performance is not a guarantee of future results. No portion of the content should be construed as an offer or solicitation for the purchase or sale of any security. For a complete description of investment risks, fees and services review the Brookstone Capital Management firm brochure (ADV Part 2) which is available from your Investment Advisor Representative or by contacting Brookstone Capital Management. Investment Advisory Services are offered through Brookstone Capital Management, LLC, a Registered Investment Advisor. 1745 S. Naperville Road, Suite 200 Wheaton,IL 60189 www.brookstoneCM.com (630) 653-1400.

